
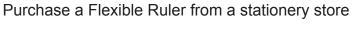


WITHER DRAWING INSTRUCTIONS

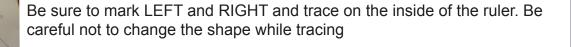


View of how to shape the ruler on horses withers



Mark the center/middle of the ruler

Once shaped to your horses withers lay on a paper to trace





BACK PHOTOS





